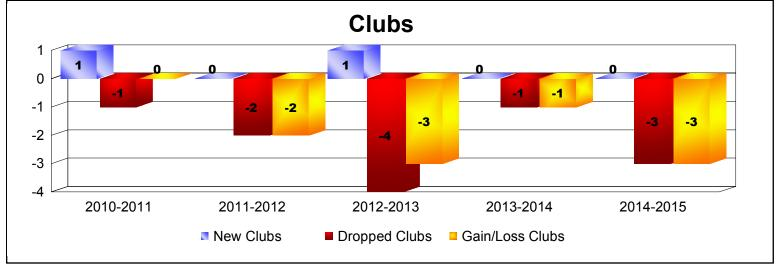
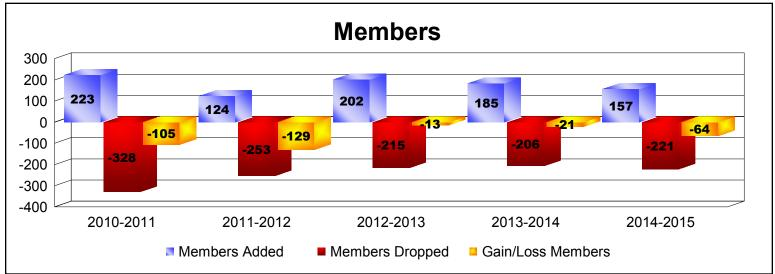
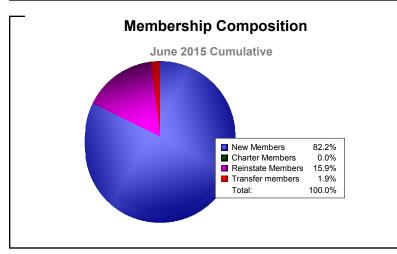
District 2 T2

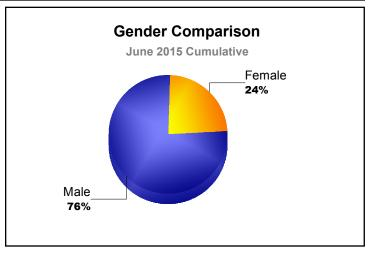
As of June 2015 Cumulative

Year	New Clubs	Dropped Clubs	Gain/ Loss Clubs	New Members	Charter Members	Reinstate Members	Transfer Members	Total Member Added	Total Members Dropped	Gain/ Loss Members
2010-2011	1	-1	0	167	42	9	5	223	-328	-105
2011-2012	0	-2	-2	110	0	6	8	124	-253	-129
2012-2013	1	-4	-3	157	24	5	16	202	-215	-13
2013-2014	0	-1	-1	156	7	3	19	185	-206	-21
2014-2015	0	-3	-3	129	0	25	3	157	-221	-64
Average	0	-2	-2	144	15	10	10	178	-245	-66









MBR0065 Page 1 of 1 7/23/2015 9:07:09AM